



SPECIFICATIONS – Signature Control

Construction	6061 Aluminum
Display	5" Capacitive Touch screen
Display Full Color	16.7M
Display resolution	480 x 800
Interface	Single Touch

Signatouch Series operational features:

• Digital Shower

- Operates flow, temperature, and output
- Steam Shower
 - Operates time, temperature, and auto powerflush
- Light Sound and rainhead

Control linked Bluetooth device

• Control moodlight, shower light, and chromatherapy.

Installation Notes:

The control should be installed 60" inches from the floor of the shower, inside the shower only, and away from the steam head.

Product Specification:

The user interface control shall be 5.8" x 4" x 0.7" in dimension. The Control shall be made of billet and includes the ability to operate and control: Smart Steam, Fast Start, Auto PowerFlush, Light and Sound System. By using a 100% networked digital technology.

Signatouch Series features:

- Can be mounted vertically or horizontally
- 2 user settings
- Day clock
- 15 finishes

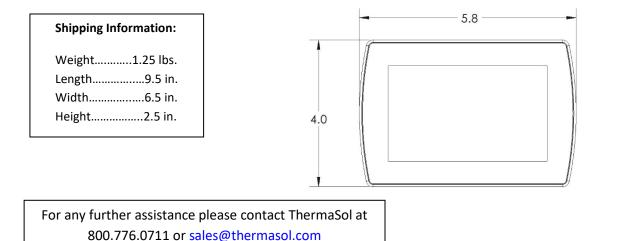
Finish Chart:

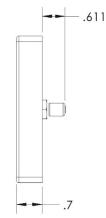
Replace the -xx in part number STCM-xx. With your desired finish.

- PC = Polished Chrome
- PB = Polished Brass SB = Satin Brass
- AB = Antique Brass COP = Polished Copper ACOP = Antique Copper
- MB = Matte Black
- BN = Black Nickel AN = Antique Nickel PG = Polished Gold ORB = Oil Rubbed Bronze
 - WHT = White

PN = Polished Nickel

SN = Satin Nickel





Visit <u>www.thermasol.com</u> for a complete product definition





SHIPPING WEIGHT

Weight | 10.65 lbs.

Length | 12 in.

Width | 16 in.

Height | 3.5 in.

DIGITAL SHOWER VALVE TDS-3000

With a minimalist look desired by top architects, ThermaSol's Digital Shower eliminates the need for exposed valves and trims. The integrated system reduces installation costs and allows the budget to be invested into building a state-of-the-art shower environment.

FEATURES

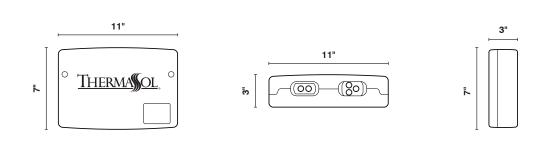
- Industry leading ceramic disc Flühs valves ensures reliability and safety
- Operates two industrial grade stepper motors . with 400 positions that take away the noise factor found with solenoid valve systems and provides precise temperature control
- . May be installed up to 30 ft. away from shower
- Three output valve Example: Rainhead, Hand Shower and Standard Showerhead
- Battery backup included •
- Output 9.25 GPM at 45 PSI
- IAPMO Approved •

SPECIFICATIONS

Two Inputs | 1/2" FNPT

Three Outputs | 1/2" FNPT

Power Supply | Input 110VAC .5 AMP Output 15VDC, 3 AMPS Required



INSTALLATION NOTES

- Refer to ThermaSol installation Instructions Doc No. 81216 for complete instructions.
- Digital Shower Valve must be accessible do not seal into walls. ٠

